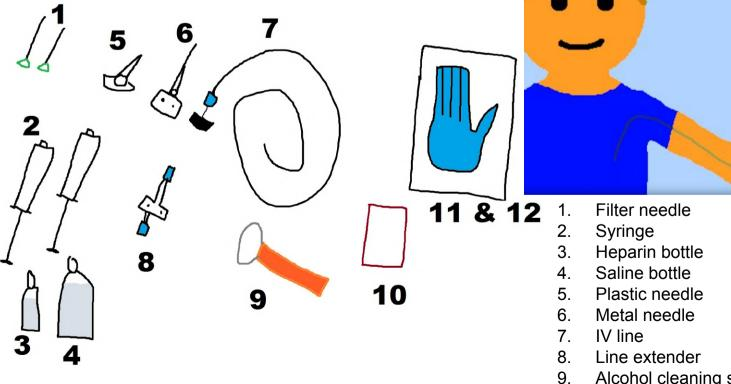


How to insert a 70 cm IV line from under the elbow so the line ends in a large vein that doesn't get irritated beyond the shoulder near the heart (for medium term IV usage)

- 1. Open the gloves. Drop the sterile items into the packaging of the gloves BEFORE you but the gloves on. This must be done so your dirty hands only touch the packaging of the items, and the items themselves drop cleanly onto the glove's packaging not touching anything else.
- 2. Put on gloves
- 3. Clean area where line will go with alcohol.
- 4. Use filter needles to fill syringes with saline and heparin
- 5. Fill the line and extension with saline
- 6. Put the plastic needle around the outside of painful needle
- 7. Put metal needle into patient. Make sure it goes into a large vein. Loads of blood should come out the needle to show it is in the right place.
- 8. Push the plastic needle into patient around the big needle, and remove the big needle leaving the plastic needle in the patient.
- 9. Push the entire IV line into the patient slowly, then remove the metal wire from inside the line
- 10. Remove the plastic needle and then break it in half to remove it from around the line.
- 11. Connect the line extension to the line. This is so all the usage of line end wears out the extension (instead of the line itself) which can then be replaced.
- 12. Flush the line with saline. Start slow, but then you should be able to push it fast without it hurting.

13. Fill the line with heparin to stop a blood clot forming where the blood touches the saline at the end of the line.



- Alcohol cleaning swab
- 10. Alcohol wipe
- 11. Gloves
- Glove packaging used 12. as sterile area

WHO IS THE MOST EVIL?



Theresa May.

Does not have a clue what an IP address is but doesn't stop her sounding like the worst sort of school teacher who thinks she knows best. Didn't consult anyone on her brexit negotiations.

Completely ruined the country. Acts completely emotionless so nobody has a clue what she is doing, but does whatever she wants like a self entitled cunt.

Nick Mellor.
Hates anyone who surfs lifts. Forces lift companies to obey his silly LEIA nonsense.
Loves generic lift companies.







Hates anyone who surfs lifts. Used to work for Express but is against everything Express stood for. Ran a magazine that loves cheap nasty generic lift companies.



Tony Blair.
Conservative in
descise. Forced the
country to the right
while pretending he
was the left. Arse
licked george bush.
Just don't think
about the number of
people killed in iraq
due to him.



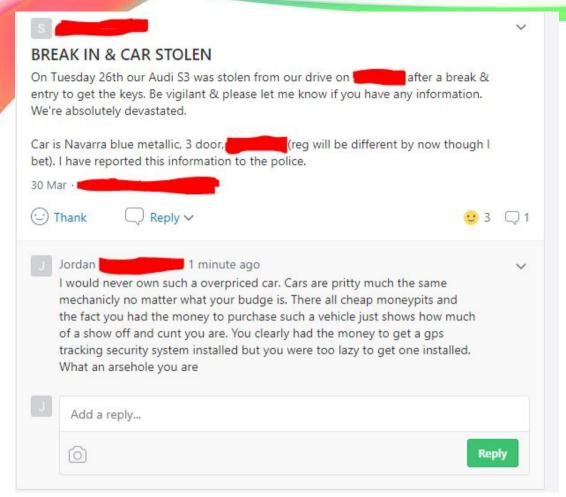
Boris Johnson.
Pretends to be a buffoon which conveniently allows him to not be held to the same level of criticism as his rivals.
Wrote two separate
Brexit speeches.
Suspended parlement.
Anti democratic.




Donald Trump.

How on earth can he be president of the USA.

TORDAMS PAGE





Some nabour of mind put a note through my letterbox asking me to join a local community forum. The forum was full of neighbours complaining about nonsense. So I decided to troll them.



TecstuffLifts

A few lift motor rooms I have visited this month








1998 Schindler M-Series







1972 Leonard Peters Aufzüge







New Osma MRL

moocow.club

GLASS LIFT SURF IN A SHOPPING CENTER

The top floor of this lift is rarely used office entrance so it was the best place to get on and off



I managed to put it on inspection without having anyone in the lift

Nice view of the centre from on top the lift



Night Time Church Climb

This scaffolding is pretty much the best point of view in the middle of budapest (After the Marriott hotel of course). I was surprised not finding any security or climb protection on this one



The way up was climbing the lift tracks in the backyard of the church to avoid getting caught I decided to climb on the outside on the way down. Someone spotted me just when getting to street level





Trizo's page!

Apologies if you already heard some things here and there, but I have been too lazy the past time to actually do pages on here. Now I have time and I decided to do them now!

MY PLACEMENT

I had a placement at a major German cleaning products company. I looked into the job of the electrical engineer and also had lots to do with lifts. Here are some photos of the (mostly original 50s) lifts.



Small innerdoorless goods lift



Large 50s BAAS Motor room





The BAAS Lift itself. No cartop controls, but a Long metal rod used to unlock doors



Panel they rescued out of the skip when A building got pulled down



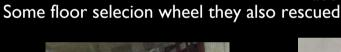
Trizo's 2nd page!



That's what I call a lift alarm!



Anti-explosion lift fixtures





This epic abandoned lift is gonna Be gone by next year



Don't blow compressed air Up your arse!



This epic relay lift started malfunctioning after a power cut But luckily I managed to fix it on my own!

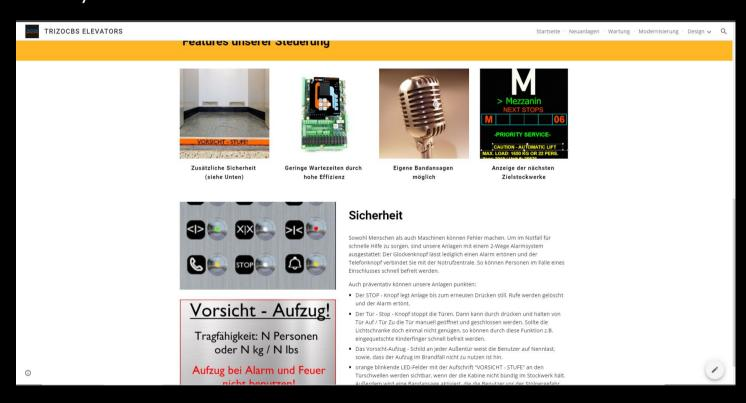
Oops! This lift ran into the End switch



Trizo's 3rd page!

TRIZOCBS ELEVATORS

I have finally released the german version of my website of my lift company, Trizocbs Elevators! Link can be found here: https://sites.google.com/view/trizocbselevators/
We always aim for better and longer-lasting lifts! Our exclusively custom lifts are equipped with High-Quality hand-picked components and are guaranteed to run for at least 50 years!




LIFTSNETWORK: SKYSCRAPERSIM

As the original skyscrapersim forum shut down, a former moderator decided to re-do the forum by using nothing but an out-of-the-box forum solution that looks ever so generic, boring and bland! Rules on this forum discriminate against people younger than 18 for no reason! I opened my own forum and gave it lots of custom features, looks and perks. As of 9/8/19, 70+ members are already registered. Link http://trz.mooo.com/skyscraperforum

Why the other forum is so bad. https://imgur.com/a/r243xy2



BENS PACES














Went back to Grain sea fort for some abseiling.

Grain sea fort is deteriorating. The supports for the tower have deteriorated a lot and the tower will likely fall down eventually.
















THE END